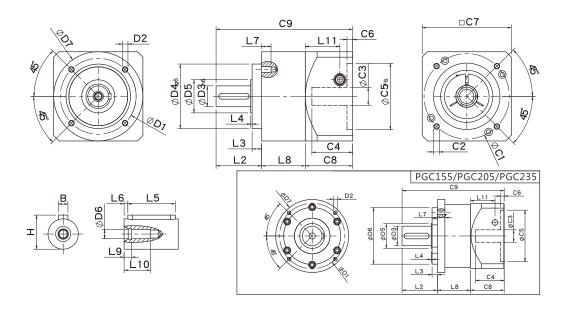


● PGC Single Stage Dimensions PGC單段外型尺寸圖



Specifications 規格

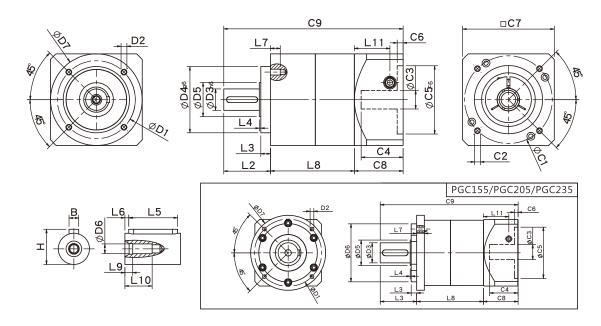
Unit:mm

尺寸 Dimensions	PGC50	PGC70	PGC90	PGC120	PGC155	PGC205	PGC235
D1	44	62	80	108	140	184	210
D2	M4x0.7P	M5x0.8P	M6x1.0P	M8x1.25P	M10x1.5P	M12x1.75P	M16x2.0P
D3 h6	13	16	22	32	40	55	75
D4 g6	35	52	68	90	120	160	180
D5	15	25	35	45	50	70	90
D6	M4x0.7P	M5x0.8P	M8x1.25P	M12x1.75P	M16x2.0P	M20x2.5P	M20x2.5P
D7	50	70	94	120	155	205	235
L2	24.5	35	48	60	93	99.5	126
L3	4	5	10	6	8	15	18
L4	1.5	1.5	1.5	3	6	2.5	3
L5	15	25	32	40	60	70	90
L6	2	2	3	5	5	6	7
L7	8	10	10	15	18	21	32
L8	30	38	46	61	79	92.5	129.5
L9	4	4	4.5	6	6	8	7
L10	14	16.5	20.5	30	38	48	42
L11	24.4	31.5	36.5	42	63	69.5	102.2
C1 ²	46	70	90	115	145	200	235
C2 ²	M4x0.7P	M5x0.8P	M6x1.0P	M8x1.25P	M8x1.25P	M12x1.75P	M12x1.75P
C3 ²	≦8	≦14	<i>≦</i> 19/ <i>≦</i> 24	<i>≦</i> 24/ <i>≦</i> 28	≦35	<u>≦</u> 50	<u>≤</u> 55
C4 ²	27	35	43	58	66	82	98
C5 ² _{F6}	30	50	70	95	110	114.3	200
C6 ²	4	5	5	8	6	13	12
C7 ²	50	70	94	120	140	182	220
C8 ²	34	44	50	63	80	95	130
C9 ²	88.5	117	144	184	252	287	385.5
В	5	5	6	10	12	16	20
Н	15	18	24.5	35	43	59	79.5

[★] C1~C9是公製標準馬達連接板尺寸,請依所選用的馬達決定.

[★] 本公司有權針對以上數據規格逕行設計變更不先行告知.

[★] C1~C9 are motor specific dimensions(metric std shown),
Size may vary according to the motor flange chosen.
★ Specification subject to change without notice.



Specifications 規格

Unit:mm

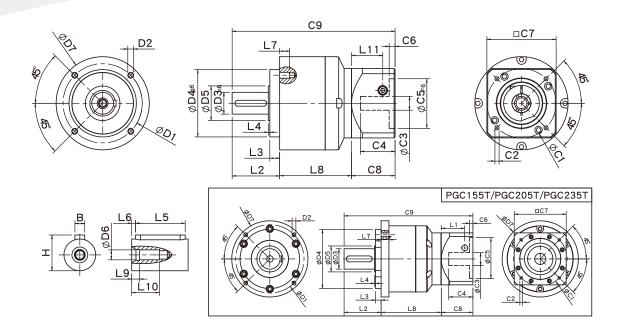
尺寸 Dimensions	PGC50	PGC70	PGC90	PGC120	PGC155	PGC205	PGC235
D1	44	62	80	108	140	184	210
D2	M4x0.7P	M5x0.8P	M6x1.0P	M8x1.25P	M8x1.5P	M12x1.75P	M16x2.0P
D3 h6	13	16	22	32	40	55	75
D4 _{g6}	35	52	68	90	120	160	180
D5	15	25	35	45	50	70	90
D6	M4x0.7P	M5x0.8P	M8x1.25P	M12x1.75P	M16x2.0P	M20x2.5P	M20x2.5P
D7	50	70	94	120	155	205	235
L2	24.5	35	48	60	93	99.5	126
L3	4	5	10	6	8	15	18
L4	1.5	1.5	1.5	3	6	2.5	3
L5	15	25	32	40	60	70	90
L6	2	2	3	5	5	6	7
L7	8	10	10	15	18	21	32
L8	56	66	86	109	140	182.5	244
L9	4	4	4.5	6	6	8	7
L10	14	16.5	20.5	30	38	48	42
L11	24.4	31.5	36.5	42	63	69.5	102.2
C1 ²	46	70	90	115	145	200	235
C2 ²	M4x0.7P	M5x0.8P	M6x1.0P	M8x1.25P	M8x1.25P	M12x1.75P	M12x1.75P
C3 ²	≦8	<u>≤</u> 14	≦19/≦24	<u>≤</u> 24/ <u>≤</u> 28	≦35	<u>≤</u> 50	≦ 55
C4 ²	27	35	43	58	66	82	98
C5 ² _{F6}	30	50	70	95	110	114.3	200
C6 ²	4	5	5	8	6	13	12
C7 ²	50	70	94	120	140	182	220
C8 ²	34	44	50	63	80	95	130
C9 ²	114.5	145	184	232	313	377	500
В	5	5	6	10	12	16	20
Н	15	18	24.5	35	43	59	79.5

[★] C1~C9是公製標準馬達連接板尺寸,請依所選用的馬達決定.

[★] 本公司有權針對以上數據規格逕行設計變更不先行告知.

 [★] C1~C9 are motor specific dimensions(metric std shown),
 Size may vary according to the motor flange chosen.
 ★ Specification subject to change without notice.

PGC Double Stage Dimensions-2 PGC雙段外型尺寸圖-2



Specifications 規格

Unit:mm

尺寸 Dimensions	PGC70T	PGC90T	PGC120T	PGC155T	PGC205T	PGC235T
D1	62	80	108	140	184	210
D2	M5x0.8P	M6x1.0P	M8x1.25P	M10x1.5P	M12x1.75P	M16x2.0P
D3 h6	16	22	32	40	55	75
D4 _{g6}	52	68	90	120	160	180
D5	25	35	45	50	70	90
D6	M5x0.8P	M8x1.25P	M12x1.75P	M16x2.0P	M20x2.5P	M20x2.5P
D7	70	94	120	155	205	235
L2	35	48	60	93	99.5	126
L3	5	10	6	8	15	18
L4	1.5	1.5	3	6	2.5	3
L5	25	32.5	40	60	70	90
L6	2	3	5	5	6	7
L7	10	10	15	18	21	32
L8	60.8	70.5	99.4	127	162	211.5
L9	4	4.5	6	6	8	7
L10	16.5	20.5	30	38	48	42
L11	29	35.5	40.5	42	63	69.5
C1 ²	46	70	90	115	145	200
C2 ²	M4x0.7P	M5x0.8P	M6x1.0P	M8x1.25P	M8x1.25P	M12x1.75P
C3 ²	≦8	≦14	≦19/≦24	<u>≤</u> 24/ <u>≤</u> 28	≦35	<u>≤</u> 50
C4 ²	28.5	41	47.75	58	66	82
C5 ² _{F6}	30	50	70	95	110	114.3
C6 ²	5.5	8	6	8	6	13
C7 ²	50	70	94	120	140	182
C8 ²	40	50	55	63	80	95
C9 ²	135.8	170.5	214.4	283	341.5	432.5
В	5	6	10	12	16	20
Н	18	24.5	35	43	59	79.5

[★] C1~C9是公製標準馬達連接板尺寸,請依所選用的馬達決定.

[★] 本公司有權針對以上數據規格逕行設計變更不先行告知.

[★] C1~C9 are motor specific dimensions(metric std shown),
Size may vary according to the motor flange chosen.
★ Specification subject to change without notice.

PGC Specifications Table PGC性能規格共表

規格 Specifications		節數 Stage	減速比 Ratio	PGC-50	PGC-70	PGC-90	PGC-120	PGC-155	PGC-205	PGC-235	
				3	13.8	44.2	95.2	283	482	1151	1670
			1	4	11.9	35.9	74.6	249	490	1055	1574
				5	13.8	43.0	95.2	283	473	1151	1670
				7	11.9	36.0	85.6	219	400	1055	1574
				10	10.1	25.0	75.0	210	320	763	1184
			節數 Stage	減速比 Ratio	PGC-50	PGC-70(T)	PGC-90(T)	PGC-120(T)	PGC-155(T)	PGC-205(T)	PGC-235(T)
 額定輸出力矩 T ₂	DNI.			15	13.8	44.2	95.2	283	482	1151	1670
Nominal Output To		N • m		20	11.9	35.9	74.6	249	490	1055	1574
·				25	13.8	43.0	95.2	283	473	1151	1670
				30	13.8	43.0	95.2	283	473	1151	1670
			2	35	13.8	43.0	95.2	283	473	1151	1670
				40	13.8	43.0	95.2	283	473	1151	1670
				50	13.8	43.0	95.2	283	473	1151	1670
				70	11.9	36.0	85.6	219	400	1055	1574
				100	10.1	25.0	75.0	210	320	763	1184
急停力矩 T2NO Emergency Stop To		N•m			3.0 倍額定輸出力矩(3.0 times of Nominal Output Torque) (* 最大輸出力矩 Max. Output Torque T2B =60% of Emergency Stop Torque)						
額定輸入轉速 N Nominal Input Sp		rpm	1,2	3-100	3000	3000	3000	2500	2000	2000	2000
最大輸入轉速 N ₁ Max. Input Spee		rpm	1,2	3-100	6000	6000	6000	5000	4000	4000	4000
超精密背隙		arcmin	1	3-10	-	-	-	≦ 3	≦ 3	≦ 3	≦ 3
Micro Backlash	P0	arcillili	2	12-100	-	-	-	≦ 5	≦ 5	≦ 5	≦ 5
精密背隙	L D1	arcmin	1	3-10	- -	≦6	≦6	≦ 5	≦ 5	≦ 5	≦ 5
Precision Backlas	u bī		2	12-100 3-10	<u>-</u> ≦12	≦9 ≦9	≦ 9 ≦ 9	≦7 ≦7	≦7 ≦7	≦7 ≦7	≦7 ≦7
標準背隙 Standard Backlas	h P2	arcmin	2	12-100	= 12 ≤ 15	≅ 9 ≦ 12	≟ 9 ≦ 12	≅ / ≦ 9	≅ 7 ≦ 9	≅ 7 ≦ 9	≅ / ≦ 9
扭轉剛性Torsional R	igidity	N • m /arcmin	1,2	3-100	1.0	2.8	7.5	15.5	30	57	110
容許彎曲力矩 M2 Max. Bending Mor		N • m	1,2	3-100	350	960	1630	3380	6150	7260	11120
	容許軸向力 F _{2aB} ¹ Max. Axial Load		1,2	3-100	320	900	1420	2930	5510	5550	8560
使用溫度 Operating	Temp.	°C		3-100	-10 °C ~+90 °C						
使用壽命Service	Life	hr		3-100		20,00	00 (10,000/ 莲	連續運轉 Conti	nuous opera	tion)	
效率 Efficiency		%	1 2	3-10 12-100				≧ 96% ≧ 92%			
重量		ka	1	3-10	0.7	1.4	3.0	7.3	15.6	26	56
Weight		kg	2	12-100	0.9	2.2/1.7	5.0/3.4	11.5/8.5	20.7/17.2	36/31	80/62
	安裝方向 Mounting Position		1,2	3-100			任意	方向Any dired	ction		
噪音値 Noise Level ²		dBA/1m	1,2	3-100	60	62	65	65	70	70	75
防護等級 Protection Class			1,2	3-100				IP65			
潤滑 Lubrication		-	1,2	3-100			全合成潤溫	計 Synthetic	Lubricant		
減速機轉動價量 Inertia(J1)											
節數Stage 減速比Ratio		單位unit		PGC-50	PGC-70	PGC-90	PGC-120	PGC-155	PGC-205	PGC-235	
	3				0.03	0.20	0.81	2.20	7.89	25.2	77.9
	4				0.02	0.16	0.65	1.80	5.83	19.8	56.5
1	5				0.02	0.15	0.62	1.61	5.38	18.3	53.3
		7	Kg • cm²		0.02	0.14	0.60	1.55	5.22	17.8	53.0
		10			0.02	0.14	0.60	1.53	5.20	17.6	52.9
節數Stage		比Ratio			PGC-50	PGC-70(T)	PGC-90(T)	PGC-120(T)		PGC-205(T)	PGC-235(T)
	/20/25			0.02	0.15(0.02)	0.62(0.15)	1.61(0.62)	5.38(1.61)	18.3(5.38)	53.9(18.3)	

^{* 1.} 輸出轉速 100rpm 時,作用於輸出軸中心位置 Applied to the output shaft center @100rpm. * 2. 3000rpm 空載重測 Measured at 3000rpm with no load * 3. PGL60T - □□ - P1、PGL90T - □□ - P1及PGL115T - □□ - P0、不適用上表。PGL60T - □□ - P1、PGL90T - □□ - P1, and PGL115T - □□ - P0, are not applicable. * 2. 3000rpm 空載重測 Measured at 3000rpm with no load ※本公司有權對以上數據規格逕行設計變更不先行告知。 The above figures/specifications are subject to change without prior notice.

0.14(0.02)

0.14(0.02)

0.60(0.14)

0.60(0.14)

1.55(0.60)

1.53(0.60)

5.22(1.55)

5.20(1.53)

17.8(5.22)

0.02

0.02

Products due to human error, natural disasters or other factors lead to poor or damaged, will not be covered under warranty.

2

30/35/40

50/70/100

52.9(17.6)